

FOR ALL DEBTS, PUBLIC AND P

# DNG Dynacor Group Inc.

**August 17th:** Dynacor Reports Sales of US\$14.3M (C\$18.5 Million) for July 2022

8-15-22 INVESTMENT PITCH VIDEO

# **U.S. Dollar Strength**

The U.S. Dollar continues to gain strength against other currencies. The next FOMC rate decision will be on September 21st. How much more will they raise rates?

The annual Jackson Hole Economic Policy Symposium started Thursday and ended on Saturday. Markets were a bit nervous on Friday and the Dow Jones closed down 1008 points, the biggest drop in the last 3 months.

The chart shows the U.S. dollar approaching the 61.8% retracement level of .96 & the next level after that could be .86 against the Euro.

Have a great week!

55013

**PM** Pampa Metals

Pampa Metals CEO, Paul Gill, Interview with Nancy Massicotte of IR Pro Communications



# INTERESTING INTERVIEWS & ARTICLES



C hat With Traders MORE Aggressive Trading, MORE Million-Dollar Wins John Carter



CHAT WITH TRADERS EP 240: MORE Aggressive Trading, MORE Million-Dollar Wins w/ John Carter

Hosted by Tessa Dao and Aaron Fifield

# Ining Stock Education Shorting S&P 500 & Staying Long Junior Miners with David Erfle



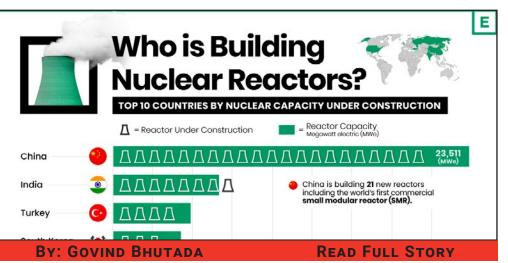
# S tansberry Research Summer is Ending... Our Experts Are Forecasting a Big Fall



what is the differ

ny and a producing mi

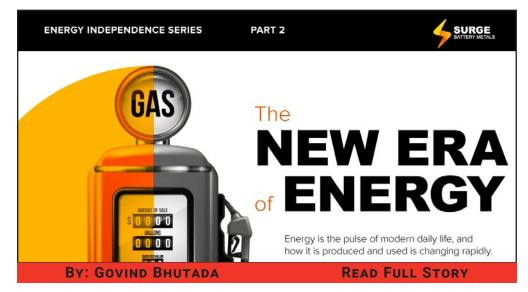
# WHO IS BUILDING NUCLEAR REACTORS?



# URANIUM: THE FUEL FOR CLEAN ENERGY



# VISUALIZING THE NEW ERA OF ENERGY





# **About Dynacor**

An environmentally and socially responsible industrial gold ore processor
Committed to shareholder returns through monthly dividend stream and stock buyback program

• An alternative gold company investment with a proven and profitable business model

• Engaged in precious metal sales through the processing of ore purchased from the ASM (artisanal small-scale mining) industry

• Environmentally and socially responsible gold sales through PX IMPACT<sup>®</sup> gold program

• Fine luxury watchmakers pay premiums for certified clean PX IMPACT<sup>®</sup> gold

• Decades of experience servicing the ASM industry

New June 2022 13 Page Presentation

**3 YEAR PERFORMANCE REVIEW** 

#### **DNG NEWS RELEASES**



# dynacor

O ur featured company is a dividend-paying industrial gold ore processor headquartered in Montreal, Canada. The corporation is engaged in gold production through the processing of ore purchased from the ASM (artisanal and small-scale mining) industry. At present, Dynacor operates in Peru, where its management and processing teams have decades of experience working with ASM miners. It also owns a gold exploration property (Tumipampa) in the Apurimac department.

# Q1-2022 Highlights

#### Operational

• Higher volume processed. 36,696 tonnes of ore (408 tpd average) compared to 29,327 tonnes in Q1-2021 (326 tpd), a 25.1% increase;

• Higher gold production. In Q1-2022, gold equivalent production amounted to 27,691 AuEq ounces compared to 21,975 AuEq ounces in Q1-2021, a 26.0% increase.


#### Financial

- Solid cash position. \$25.7 million;
- Earnings per share. \$5.1 million
- (\$0.13 or C\$0.16 per share);
- Sales. \$50.1 million.

## **Cash Return to Shareholders**

• Share buy-back. 285,836 common shares repurchased for \$0.7 million (C\$ 0.9 million);

• Increased dividends. A 25% monthly dividend increase is paid since January 2022. On an annual basis, the 2022 dividend will represent CA\$0.10 per share or more than 3% dividend yield based on the beginning of 2022 share price.



15+ years of experience servicing the ASM industry

Peru's largest ASM ore purchaser and

Strategic partnership with Swiss based refiner, PX Precinox | PX GROUP

\*Strong balance sheet with no debt and US\$25.7 million in cash reserves (as of Q1-2022 report)

Non-dilutive business model with only 38.6 million shares outstanding (last equity financing in 2010)

#### 5 Years Financial Highlights (in millions USD)

	Q1 2022	FY 2021	FY 2020	FY 2019	FY 2018	FY 2017
Sales	50.1	195.9	101.5	102.5	104.7	101.7
Net Income	5.1	11.8	4.3	5.2	4.8	3.8
EPS (BASIC)	0.13	0.30	0.11	0.13	0.12	0.10
Dividend per share C\$	0.0249	0.08	0.06	0.045	0.02	Nil
Debt	Nil	Nil	Nil	3.0	Nil	Nil

# Symbol: DNG Exchange: TSX Shares Outstanding: 39M

52 Week High: \$3.50 52 Week Low: \$2.64 TSX Close: \$3.05

# **US Listing: DNGDF**

#### MTNews Start Date: 1-26-2022

DNG Chart by TradingView



# Snapshot

**Copper:** One of the greatest growth profiles and demand / supply metrics

**Gold:** One of most attractive high-value metals

**Chile:** Elephant country for major economic copper deposits

**People:** Highly experienced with execution ability & track record

**Projects:** Portfolio breadth & depth – along proven mineral belts of Chile

**Current focus:** 4 projects – with 2 additional projects subject to 3rd-party expenditure via JV

**Progress:** Rapid progress including 2 drilled projects – further drilling planned for 2022

**JV Funding:** 2 projects subject to 3rd party expenditures – drilling started in January 2022

> INVESTOR SUMMARY FACT SHEET NEWS RELEASES



METALS

O ur featured company owns a highly prospective 62,000-hectare portfolio of eight projects for copper and gold located along proven mineral belts in Chile, one of the world's top mining jurisdictions. The Company has a vision to create value for shareholders and all other

stakeholders by making a major copper discovery along the prime mineral belts of Chile, using the best geological and technological methods.

# **The Projects - Current Priorities**

# Cerro Buenos Aires (7,600 Ha):

• Located south of Spence / Sierra Gorda district

• Recent drilling through post-mineral cover has vectored towards porphyry target

## Redondo-Veronica (6,600 Ha):

Located north of giant La Escondida district
Recent drilling gives line of sight to 2 deep porphyry targets

## Block 4 (6,800 Ha):

• Located south of giant La Escondida district

• Quartz-vein stockwork – coincident with magnetic high – partial post-mineral cover

## Block 3 (10,100 Ha):

• Located south of giant La Escondida district

• Post-mineral cover - adjacent to 2 historically drilled porphyry targets – magnetic anomalies

# Arrieros (13,700 Ha):

Large, post-mineral covered property situated between Chuquicamata and Centinela districts
Magnetic and IP anomalies

# Block 2 (3,300 Ha):

 Structural target – pending exploration advances



# Projects subject to 3rd Party Expenditures (Austral Gold Ltd)

## Morros Blancos (7,300 Ha):

- HS systems maar-diatremes vuggy silica
- Drilling started (January 2022)

# Cerro Blanco (6,500 Ha):

• Small lithocap outcrop coincident with magnetic high. Extensive post-mineral cover

Symbol: PM Exchange: CSE Shares Outstanding: 49.2M

52 Week High: .47 52 Week Low: .135 CSE Close: .155

**US Listing: PMMCF** 

MTNews Start Date: 4-11-2022

PM Chart by TradingView

# RESEARCH RESEARCH AND REPORTS

# A FEW OF THE TOP DRILL INTERCEPTS WEEK TO: 08/26/2022 @MINERDECK

# **TOP GOLD INTERCEPTS**

	BY EXPLORERS	ON OUR 🛃	WATCHLIS	Т: WEEK TO	08/26
C	ompany	Drill Hole ID	Gold (g/t)	Interval (m)	Grade x Width (g-m)
S	nowline Gold	V22007	2.3	282.91 fr 8	651
Tu	udor Gold	GS22146	1.02	517.5 fr 169	528
Fi	irst Majestic Silver	SMILX1102	19.35	23.2 fr 92	449
Fi	ilo Mining	FSDH061	0.33	701.2 fr 392	231
A	braSilver Resource	DDH22037	1.48	155 fr 71	229
A	ton Resources	RODO82	2.99	53.4 fr 0	160
G	oldshore Resources	NS247	1.04	104.2 fr 422	108
P	rospector Metals	22QL008	23.9	3.65 fr 5	87 🧱
K	arora Resources	BM189025AE	6	13 fr 414	78
C	abral Gold	DDH303	11.6	6 fr 124	74

# **TOP SILVER INTERCEPTS**

BY EXPLORERS ON OUR 🛃 WATCHLIST: WEEK TO 08/26

	and the second sec	rval (m)	Grade x Width (g-m)
AbraSilver Resource DDH22037	185.5 155	fr 71	28,753
Apollo Silver W22RC014	139 103.5	fr 1	14,387
Filo Mining FSDH061	9.1 701.2	fr 392	6.381
Emerita Resources LR008	204.6 19.4	fr 283	3,969
Aton Resources HAP115	68.94 37	fr 0	2,551 📕
Tudor Gold GS22144	11.43 220.5	fr 584	2,520 🧱
Nevada Silver BS2202	134 4.05	fr 27	543
Fredonia Mining HDDH038	11 44	fr 216	467

MINER DECK

MINER DECK DRILLDOWN

MINER DECK

> ) mis is a curaged us or orning nighting his based on our personal watchist — which is subject to total and , () interval = coferiend), n t of the interval when given or else distance below surface. (4) Only the bast intercept per company is shown. (5) We try our best to be accurat ben from time to time. Assume there are mistakes in the above graphic, (6) This is not investment advice. (7) We are not paid a fee by the abov

Morning Coffee



August 29th, 2022



THE GLOSSARY AND FINEPRINT

# Market Trend News Inc.

#6, 3908 - 97 Street Edmonton, AB T6E 6N2

Web: MarketTrendNews.com Advertising: Kelvin@MarketTrendNews.com The Editor: Editor@MarketTrendNews.com

> Market Trend News has been featuring small cap companies for 29 years. The newsletter started out as a print publication and is now distributed over the web.

We feature micro cap and small cap companies that want to spread the word about their company and potential.

Our featured companies come from a wide variety of sectors such as mining, oil and gas, technology, biotech and cannabis.

The Corporate Sponsors pages (featured companies) are companies who have paid for a social media advertising package with Market Trend News Inc. Market Trend News Inc may have a stock position in the company being featured.

The Editor's Watchlist section contains featured companies that the Editor has positions in or is thinking of buying positions in. Consider it a swing trader's blog and in no way a recommendation to buy or sell securities. He is not an advisor. Please do your own research and consult a licensed advisor before taking action.

You are responsible for your trades.

## ubscribe

### **Market Trend News Subscription**

Thanks to our corporate sponsors, we are able to cover our costs and offer our newsletter as a free subscription to the reader.

## **Platinum Subscription**

There are two levels of subscriptions. If you are seeing the Platinum logo in the top left hand corner of the first page, then you are Platinum Subscribed. The benefits are that you get the newsletter first. We are also working on other supplementary content that will be offered to Platinum Subscribers first and maybe exclusively.

If you are NOT Platinum subscribed, you can upgrade by clicking on the Subscribe link above or you can remain on the regular list.

### Unsubscribing

We do not want to send to people who are not interested. Please use the single click removal link at the bottom of the email that was sent to you. You will be instantly removed.

#### inks

#### Tradingview

Tradingview is an excellent online charting platform as well as a social network for traders and investors to exchange ideas.

# Glossary

### **Diamond Hands**

Slang term for an investor who is ready to hold a position for the end goal, despite the potential risk, headwinds and losses.

### Doji Candle

Doji Candles look like a cross because the financial instrument's open and close for the time period are close to equal.

#### Fibonacci Retracement (Fib)

These are levels in the chart where support and resistance are likely to occur. The levels are 23.6%, 38.2%, 61.8%, and 78.6%. 50% is often added but is not an official level. The levels are calculated from two points chosen by the user, usually an extreme low and an extreme high.

### **FLEM & DHEM**

Fixed Loop Electromagnetic and Down Hole Electromagnetic Surveys

#### FOMC

The Federal Open Market Committee consists of 12 members and is the U.S. Fed's monetary policy making body. It is responsible for formulation of a policy designed to promote stable prices and economic growth. FOMO

Fear Of Missing Out

#### **Naked Shorting**

It is the illegal practice of shorting stock that is not borrowed.

#### **Nonfarm Payrolls**

Is an official statistic released by the U.S. department of labor, usually on the first Friday of the month. It is a measure of the number of workers in the U.S. excluding farm workers and those employed in private households or non-profit organisations.

#### Shorting

Borrowing stock, selling it in the market to hopefully buy it back at a lower price, making profit from the difference in price, and then returning the borrowed stock.

#### Short Squeeze

When a company's stock starts to quickly rise because people shorting the stock are trying to cover their losing positions to prevent further loss.

#### YOLO

You Only Live Once

Subscribe